

SACRED SCRIPTURE SESSION 7

Luke 6:20-26

Jesus tells us that God the Father blesses all those who have faith in him.

Directions: Locate Luke 6:20–26 in the Bible and read it silently. Draw a picture that tells about one of the blessings from the Scripture passage. Write the blessing under your picture.




ACTIVITY SESSION 7

Beatitudes Scramble

Directions: Unscramble the words from the Beatitudes. Then complete each beatitude in the space provided.

- 1. Blessed are they who ______, for they will
- 2. Blessed are the ______, for they will
- 3. Blessed are they who hunger and thirst for ______, sisreentsgouh, for they will _____.
- 4. Blessed are the ______, for they will
- 5. Blessed are the ______, for they will

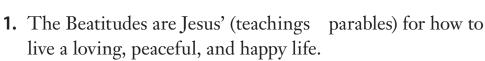


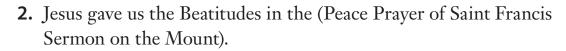
ZU_09/DigitalVision Vectors/Getty Image:

Name	Date

Session 7 Assessment

A. Circle the choice that best completes each sentence.





- **3.** People who are (poor unhappy) in spirit know that they can depend on God first.
- **4.** Jesus tells us that when we feel sad, God will (comfort leave) us.
- **5.** The (bold meek) are people who are kind to others.
- **6.** The (thrifty righteous) do the right thing even when it is difficult.
- **7.** The (clean knowing) of heart are those who follow Jesus' example.
- **8.** We can be (warriors peacemakers) by trying to get along with others.
- **9.** People who are (merciful poor in spirit) forgive others.
- **10.** When we (exchange forget) the sign of peace at Mass, we express that we are at peace with others.
- 11. Saint Francis of Assisi asked God to help him (recognize make) peace in the world.
- **12.** Artworks about Saint Jerome often show him working with a tiger) resting nearby.
- **13.** We can read the Sermon on the Mount in the Gospel of (John Matthew).
- **14.** Saint Jerome translated the (Bible sign of peace) into Latin.

SESSION **ASSESSMENT**

SESSION 7

Session 7 Assessment

B. Write three things you can do to be a peacemaker: one at home, one at school, and one in your community.



~ ~ ~ 1		~ . ·				
C. Choose a b	eatitude. W	/rite what	you can o	lo to put it	into prac	tice.
C. Choose a b	eatitude. W	/rite what	you can o	lo to put it	into prac	tice.
C. Choose a b	eatitude. W	Vrite what	you can o	lo to put it	into prac	tice.
C. Choose a b	eatitude. W	Vrite what	you can o	lo to put it	into prac	tice.
C. Choose a b	eatitude. W	Vrite what	you can o	lo to put it	into prac	tice.
C. Choose a b	eatitude. W	Vrite what	you can o	lo to put it	into prac	tice.
C. Choose a b	eatitude. W	Vrite what	you can o	lo to put it	into pract	tice.
C. Choose a b	eatitude. W	Vrite what	you can o	lo to put it	into pract	tice.
C. Choose a b	eatitude. W	Vrite what	you can o	lo to put it	into pract	tice.
C. Choose a b	eatitude. W	Vrite what	you can o	lo to put it	into pract	tice.
C. Choose a b	eatitude. W	Vrite what	you can o	lo to put it	into pract	tice.
C. Choose a b	eatitude. W	Vrite what	you can o	lo to put it	into pract	tice.